

Diagram of OSSBox video out ports

The are five formats of video output in OSSBox:

DVI

AV-Out

S-Video Out

Component (Pr/Pb/Y) Out

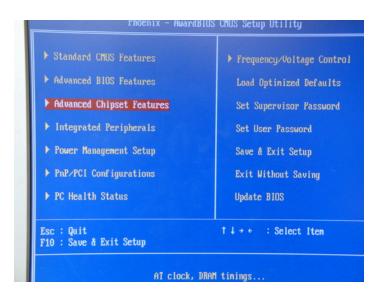
D-SUB(VGA) Out (needs adapter)



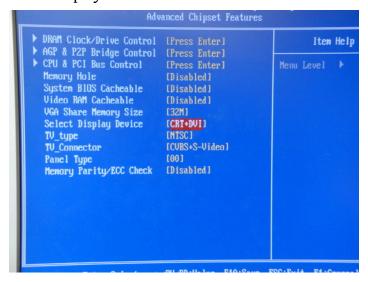
BIOS Settings

Different output formats require its own settings in BIOS

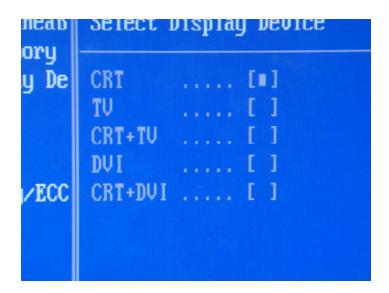
Advanced Chipset Features Press DEL to enter into BIOS and select Advanced Chipset Features



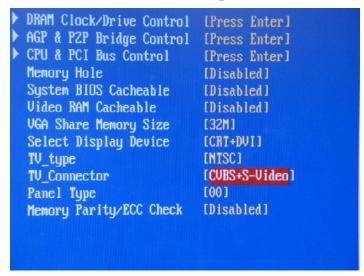
Select Display Device



Make selections depending on different output needs: DVI Select DVI to fit DVI format CRT Select VGA to fit CRT format TV Select TV to fit Component-Video, AV, S-Video formats



If the screen color is incorrect when using component-vedio out, re-enter into BIOS to select TV_Connector in Advanced Chipset Features



Please select the input format that your monitor accepts.

ab	TV_Connector		
ry De	CVBS	 []	
	S-Video 0	[]	
	R/G/B	[]	
	Cr/Y/Cb	[]	
ECC	SDTV-R/G/B	[]	
	SDTV-Pr/Y/Pb	[]	
	CUBS+S-Video	[1]	

Save settings before exit.